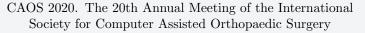


EPiC Series in Health Sciences

Volume 4, 2020, Pages 35–40





Objective Quantification of Soft Tissue Balancing using VERASENSE in Measured-Resection and Gap-Balancing Total Knee Arthroplasty

Kyu-Jin Cho, Gun-Woo Kim, Nam-Hun Lee, Young-Woo Chung Jong-Keun Seon and Eun-Kyoo Song

Center for Joint Disease, Chonnam National University Hwasun Hospital seonbell@chonnam.ac.kr

Abstract

1. Introduction

The aim of this study was to evaluate: (1) objective quantification of ligament balancing in total knee arthroplasty, (2) types and effectiveness of additional procedures to compartment pressure, and (3) change of pressure values in both compartment throughout the range of motion in total knee arthroplasty.

2. Methods

Eighty-four patients underwent total knee arthroplasty (TKA) using VERASENSE Knee System. TKA was performed by two techniques. Compartment pressure was recorded through the range of motion (ROM) initially, after each additional procedure, and after final implantation. Balanced knees were defined as when the compartment pressure difference was less than 15 pounds.

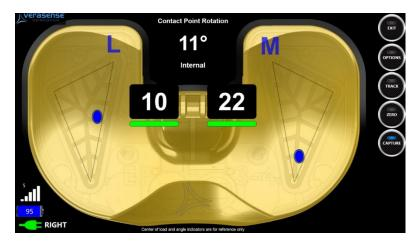


Figure 1: Quantification of medial and lateral compartment pressure using VERASENSE

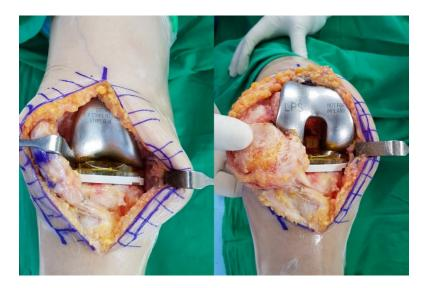


Figure 2: VERASENSE inserted in the tibial tray in extension and flexion.

3. Results

Thirty patients (35.7%) showed "balanced" knee on initial pressure measurement. Modified gap balancing TKAs showed significantly higher proportion of "balanced" knee than measured-resection TKAs (P=0.004). Both medial and lateral compartment pressure were generally decreased on both TKA methods. Linear correlation showed statistically significant through ROM on both compartment. Total 66 additional ligament balancing procedures were performed.

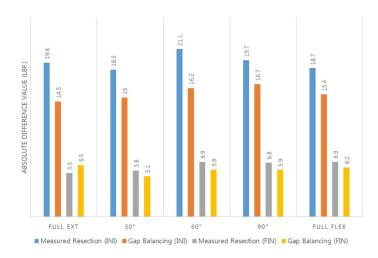


Figure 3: Initial (INI) and final (FIN) absolute mediolateral pressure difference in measured resection (M) and modified gap balance techniques (G)

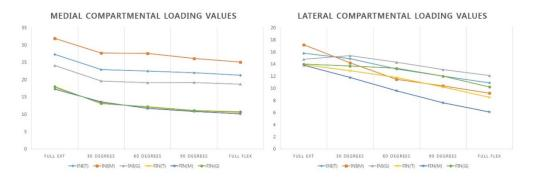


Figure 4: Initial (INI) and final (FIN) average compartment pressure of overall (T), measured resection (M) and modified gap balance technique (G)

4. Conclusion

Using the objective orthosensor, we were able to obtain 94% of well-balanced total knee arthroplasty finally. Furthermore, acquired objective data can lead to proper ligament balancing for both experienced and young surgeons and consequently reduce the complications associate with soft tissue imbalance in the future.

References

Lustig S, Bruderer J, Servien E, Neyret P. The bone cuts and ligament balance in total knee arthroplasty: the third way using computer assisted surgery. Knee 2009;16(2):91

- Hananouchi T, Yamamoto K, AndoW, Fudo K, Ohzono K. The intraoperative gap difference (flexion gap minus extension gap) is altered by insertion of the trial femoral component. Knee 2012;19:601-5.
- Matsumoto T, Muratsu H, Kawakami Y, Takayama K, Ishida K, Matsushita T, et al. Soft-tissue balancing in total knee arthroplasty: cruciate-retaining versus posterior-stabilised, and measured-resection versus gap technique. Int Orthop 2014;38(3):531-7.
- Siddiqi A, Hardaker WM, Eachempati KK, Sheth NP. Advances in computer-aided technology for total knee arthroplasty. Orthopedics 2017;40(6):338-52.
- Liow MH, Xia Z, Wong MK, Tay KJ, Yeo SJ, Chin PL. Robot-assisted total knee arthroplasty accurately restores the joint line and mechanical axis. A prospective randomised study. J Arthroplasty 2014;29(12):2373-7.
- Nagai K, Muratsu H, Takeoka Y, Tsubosaka M, Kuroda R, Matsumoto T. The influence of joint distraction force on the soft-tissue balance using modified gap-balancing technique in posterior-stabilized total knee arthroplasty. J Arthroplasty 2017;32(10):2995-9
- Lee SY, Lim HC, Jang KM, Bae JH. What factors are associated with femoral component internal rotation in TKA using the gap balancing technique? Clin Orthop Relat Res 2017;475(8):1999-2010.
- Ferreira MC, Franciozi CES, Kubota MS, Priore RD, Ingham SJM, Abdalla RJ. Is the use of spreaders an accurate method for ligament balancing? J Arthroplasty 2017;32(7):2262-7.
- Kim SH, Lim JW, Jung HJ, Lee HJ. Influence of soft tissue balancing and distal femoral resection on flexion contracture in navigated total knee arthroplasty Knee Surg Sports Traumatol Arthrosc 2017;25(11):3501-7.
- Heesterbeek PJC, Haffner N, Wymenga AB, Stifter J, Ritschl P. Patient-related factors influence stiffness of the soft tissue complex during intraoperative gap balancing in cruciate-retaining total knee arthroplasty. Knee Surg Sports Traumatol Arthrosc 2017;25(9):2760-8.
- Wyss TF, Schuster AJ, Münger P, Pfluger D, Wehrli U. Does total knee joint replacement with the soft tissue balancing surgical technique maintain the natural joint line? Arch Orthop Trauma Surg 2006;126(7):480-6.
- Ranawat CS, Flynn WF Jr, Saddler S, Hansraj KK, Maynard MJ. Long-term results of the total condylar knee arthroplasty. A 15-year survivorship study. Clin Orthop Relat Res 1993;Jan(286):94-102.
- Ranawat CS, Flynn WF Jr, Saddler S, Hansraj KK, Maynard MJ. Long-term results followup of anatomic graduated components posterior cruciate-retaining total knee replacement. Clin Orthop Relat Res 1993;Jan(388):51-7.
- Fehring TK, Odum S, Griffin WL, Mason JB, Nadaud M. Early failures in total knee arthroplasty. Clin Orthop Relat Res 2001;Nov(392):315-8.
- Mulhall KJ, Ghomrawi HM, Scully S, Callaghan JJ, Saleh KJ. Current etiologies and modes of failure in total knee arthroplasty revision. Clin Orthop Relat Res 2006;446:45-50.

- Mihalko WM, Saleh KJ, Krackow KA, Whiteside LA. Soft-tissue balancing during total knee arthroplasty in the varus knee. J Am Acad Orthop Surg 2009;17(12):766-74.
- Yim JH, Song EK, Khan MS, Sun ZH, Seon JK. A comparison of classical and anatomical total knee alignment methods in robotic total knee arthroplasty: classical and anatomical knee alignment methods in TKA. J Arthroplasty 2013;28(6):932-7.
- Oh CS, Song EK, Seon JK, Ahn YS. The effect of flexion balance on functional outcomes in cruciate-retaining total knee arthroplasty. Arch Orthop Trauma Surg 2015;135(3):401-6.
- Gustake KA, Golladay GJ, Roche MW, et al. A new method for defining balance: promising short-term clinical outcomes of sensor-guided TKA. J Arthroplasty 2014;29;955-60.
- Bellemans J, Vandenneucker H, Van Lauwe J, et al. New surgical technique for medial collateral ligament balancing. J Arthroplasty 2010;25(7):1151-6.
- Onishi Y, Hino K, Watanabe S, Watamori K, Kutsuna T, Miura H. The influence of tibial resection on the PCL in PCL-retaining total knee arthroplasty: A clinical and cadaveric study. J Orthop Sci 2016;21(6):798-803.
- Wada K, Hamada D, Tamaki S, Higashino K, Fukui Y, Sairyo K. Influence of medial collateral ligament release for internal rotation of tibia in posterior-stabilized total knee arthroplasty: a cadaveric study. J Arthroplasty 2017;32(1):270-3.
- Shoifi Abubakar M, Nakamura S, Kuriyama S, Ito H, Ishikawa M, Furu M, et al. Influence of posterior cruciate ligament tension on knee kinematics and kinetics. J Knee Surg 2016;29(8):684-9.
- Postler A, Lützner C, Beyer F, Tille E, Lützner J. Analysis of total knee arthroplasty revision causes. BMC Musculoskelet Disord 2018;19(1):55-60.
- Naudie DD, Ammeen DJ, Engh GA, Rorabeck CH. Wear and osteolysis around total knee arthroplasty. J Am Acad Orthop Surg 2007;15(1):53-64
- Churchill JL, Khlopas A, Sultan AA, Harwin SF, Mont MA. Gap-balancing versus measured resection technique in total knee arthroplasty: a comparison study. J Knee Surg 2018;31(1):13-6.
- Teeter MG, Perry KI, Yuan X, Howard JL, Lanting BA. Contact kinematic differences between gap balanced vs measured resection techniques for single radius posterior-stabilized total knee arthroplasty. J Arthroplasty2017; 32(6):1834-8.
- Elmallah RK, Mistry JB, Cherian JJ, Chughtai M, Bhave A, Roche MW, et al. Can we really "feel" a balanced total knee arthroplasty? J Arthroplasty 2016;31(9 Suppl):102-5.
- Mihalko WM, Whiteside LA. Bone resection and ligament treatment for flexion contracture in knee arthroplasty. Clin Orthop Relat Res 2003;Jan;(406):141-7.
- Ahn JH, Back YW. Comparative study of two techniques for ligament balancing in total knee arthroplasty for severe varus knee: medial soft tissue release vs. bony resection of proximal medial tibia. Knee Surg Relat Res 2013;25(1):13-18
- Ha CW, Park YB, Lee CH, Awe SI, Park YG. Selective medial release technique using the pie-crusting method for medial tightness during primary total knee arthroplasty. Knee Surg Sports Traumatol

Arthrosc 2015;23(6):1816-23.

Koh IJ, Kwak DS, Kim TK, Park IJ, In Y. How effective is multiple needle puncturing for medial soft tissue balancing during total knee arthroplasty? A cadaveric study. J Arthroplasty 2014;29(12):2478-83.

Bellemans J. Multiple needle puncturing: balancing the varus knee. Orthopedics 2011;34(9):e510-2.

Whiteside LA. Soft tissue balancing: the knee. J Arthroplasty 2002;17(4 Suppl 1):23-7.