

# Graphical Representation of the Results of the Evaluation of the Movement of the Car on the Sorting Hump with a Tailwind

Shukhrat Saidivaliev, Samandar Sattorov and Diyora Juraeva

EasyChair preprints are intended for rapid dissemination of research results and are integrated with the rest of EasyChair.

## GRAPHICAL REPRESENTATION OF THE RESULTS OF THE EVALUATION OF THE MOVEMENT OF THE CAR ON THE SORTING HUMP WITH A TAILWIND

Shukhrat U. SAIDIVALIEV [0000-0002-4461-4093] Samandar B. SATTOROV [0000-0001-7273-0449] Diyora B. JURAEVA [0000-0002-5988-1418]

Tashkent State Transport University, 1 Temiryulchilar Str., Tashkent 100069, Uzbekistan <a href="mailto:shuxratxoja@mail.ru">shuxratxoja@mail.ru</a>

Annotation. In the article, the results of tabular data of previously performed studies of the movement of the car along the descent part of the sorting hump — from its top to the calculated point when exposed to a tailwind of small magnitude are presented in a convenient way for constructing graphical dependencies. For the first time, graphical dependences of acceleration, travel time and rolling speed of the car on the length of the descent part of the hump are constructed.

**Keywords:** Railway, station, sorting hump, wagon, tailwind, presentation of research results in graphical form, analysis of research results

**Introduction.** This article is a continuation of a series of publications on the dynamics of rolling a car down the descent part of the sorting hump when exposed to the projection of a small tailwind force in a simplified formulation of the problem [1-21]. It is known [19] that the descent part of the sorting hump, starting from its top (TH) and ending up to the design point (DP), consists of nine sections without taking into account the installation zone of the brake shoes of the sorting park. These sections are usually called: the first and second high-speed sections (HS1 and HS2), the first braking position (1BP), the intermediate section (IS), the second braking position (2BP), the switch zone (SZ), the first section of the sorting track (ST1), the park mechanized braking position (3BP), the second section sorting track (ST2), the area of installation of brake shoes of the sorting park (ZBSh). Each of the sections of the sorting hump are interconnected by a fracture point of the hump profile [15]. There are different conditions of carriage movement on these sections. For this reason, the force ratios that take place in the "wagon-way" system on each of the sections of the hump are different [1-16]. At each section of the sorting hump, the car rolls down with different linear accelerations  $a_k$  in magnitude (k - numbers of the sections of the hump) and, accordingly, in them the travel time  $t_k$  and the rolling speed of the car  $v_{ek}(t_k)$ , are different in magnitude, which are determined according to the basic law of dynamics with imperfect coupling [20,21] in MathCAD. Note that the applied problem of studying the movement of a car from one section of the hump to another is solved by assuming that the rolling speed of the car at the end of

one section  $v_{ek}$  is equal to the initial one for another section in the form of  $v_{0k}$  (k - number of the investigated section) [14-16].

Nevertheless, until now, the results of studies of the movement of the car along the descent part of the sorting hump when exposed to the projection of a small tailwind force are not presented in the form of graphical dependencies of linear acceleration  $a_k(l_j)$ , travel time  $t_k(l_j)$  and the rolling speed of the car  $v_{ek}(l_j)$  along the length of the descent part  $l_j$  (j – length of each section of the hump corresponding to the number of the investigated section k). The results of such studies are scientific and practical interest to researchers and design engineers of the sorting hump, therefore they are relevant in the railway transport industry.

#### THE PURPOSE OF THIS ARTICLE

Using tabular data [16], to construct graphical dependences of linear acceleration, travel time and rolling speed of the car along the length of the descent part of the sorting hump and to perform a generalizing analysis of the research results.

#### PROBLEM STATEMENT

It is required to provide tabular data in [16] in a form convenient for constructing graphical dependencies of linear acceleration  $a_k(l_j)$ , travel time  $t_k(l_j)$  and rolling speed of the wagon  $v_{ek}(l_j)$  along the length of the descent part of the sorting hump  $l_j$  (j - length of each section of the hump corresponding to the number of the investigated section k) when exposed to projections of the force of a tailwind of small magnitude on the end side of the car  $F_{rbx}$ , taking into account the strength of resistances of all kinds (from the medium, arrows, curve and snow and frost)  $F_c$ 

### PRESENTATION OF RESEARCH RESULTS IN GRAPHICAL FORM AND THEIR ANALYSIS

To represent tabular data [16] in graphical form, the length of each section  $l_j$  and the passage time of the  $t_k$  car in these sections should be presented taking into account the length  $l_{j-1}$  and the travel time of the  $t_{k-1}$  car of the previous section of the hump.

Below we will explain the values of acceleration  $a_1$ , travel time  $t_1$  and rolling speed  $v_1$  obtained for each section of the descent part of the sorting hump and given in Table 1 for the case of exposure to the projection of a tailwind of small magnitude  $F_{rBx}$ , taking into account the strength of the resistances of the medium of all kinds (medium, arrows, curves, snow and frost)  $F_c$ .

1. The first high-speed section (HS1) of the hump with a length of  $l_{hs1} = 39,95$  m. The slope of the hump is  $\psi_{01} = 0,05$  rad. (50 ppm). On HS1, the acceleration of the car  $a_1 = 0,519$  mps<sup>2</sup>, the time of passage by the car of this section  $t_1 = 9,558$  s and the speed of its rolling  $v_1 = 6,659$  mps or 23,97 kmph. For comparison, when

exposed to a headwind projection, these data are as follows:  $a_1 = 0,445 \text{ mps}^2$ , travel time  $t_1 = 10,113 \text{ s}$  and rolling speed  $v_1 = 6,2 \text{ mps}$  or 22,3 kmph [15]. As can be seen, when exposed to the projection of a tailwind on the car, the acceleration is greater  $(a_{1t} > a_{1h})$ , where the index 1t means a tailwind, and 1h means a headwind), the travel time is less  $(t_{1t} < t_{1h})$ , and the rolling speed is greater  $(v_{1t} > v_{1h})$ . Similar results can be observed on other sections of the hump, so in the future we will omit such comparisons.

- 2. The second high-speed section (HS2) of the hump with a length of  $l_{hs2}$  = 33,63 m (in Table 1: 73,59 m). The slope of the hump is  $\psi_{02}$  = 0,03 rad. (30 ppm). Here we consider the movement of the car in two stages: before and after the switch (arrows).
- 2.1. The speed of the entrance of the car (initial speed) on the HS2 length  $l_2$  = 15,0 m to the arrow is equal to the speed  $v_{02}$  = 6,659 mps. On this section of the hump, the acceleration of the car  $a_2$  = 0,323 mps<sup>2</sup>, the travel time  $t_2$  = 2,142 s and the exit speed of the car from this section  $v_{20}$ = 7,351 mps or 26,46 kmph
- . 2.2. The speed of the car entry (initial speed) on the HS2 length  $l_2 = 18,633$  m after the arrow is  $v_{022} = 7,35$  mps. At the same time, the acceleration of the car  $a_{20} = 0,2$  mps<sup>2</sup> and this section of the car passes during  $t_{20} = 2,453$  s with the speed of the car leaving this section  $v_{22} = 7,84$  mps or 28,2 kmph.
- 3. The first braking position (1BP) of the hump length  $l_{1\text{bp}} = 29.0 \text{ m}$ ). The slope of the hump is  $\psi_{03} = 0.014 \text{ rad}$ . (14 ppm). Similarly, [15], it was accepted that this section of the hump car passes in three stages: considering the case when the car first passes part of the length of the wheelbase, then it is braked by a car retarder and then it rolls down the remaining length of this retarder. In practice, the braking of the car on the 1BP section of the hump, it is possible that the car retarder is turned on directly when the first wheelset of the front trolley of the car enters. In this case, the section 1TP of the roller coaster car passes in two stages.
- 3.1. The speed of the entrance of the car (initial speed) to the section of the wheelbase (WB) of the first braking position (1BP) of the hump (to the car moderator) with a length of  $l_3 = 8.3$  m is equal to  $v_{03} = 7.84$  mps. On this section of the hump, the acceleration of the car  $a_3 = 0.166$  mps<sup>2</sup>, and this section of the car passes in time  $t_3 = 1.047$  s with the speed of the car leaving this section  $v_3 = 8.014$  mps or 28.88 kmph.
- 3.2. The speed of the entrance of the car (initial speed) to the section 1BP of the hump (ZB) with a length of  $l_{3T} = 10,227$  m (the braking path of the car) is equal to  $v_{03T} = 8,01$  mps. On this section of the hump, during braking  $t_{3T} = 1,6$  s, the car moves equidistant (acceleration  $a_{3T} = -2,027$ ) mps<sup>2</sup> and sliding speed  $v_{3T} = 4,77$  mps or 17,17 km/h.
- 3.3. The speed of the entrance of the car (initial speed) for the remaining length of the 1BP section of the hump (FROM)  $l_{3\text{from}} = 10,472 \text{ m}$  ( $l_{3\text{from}} = l_{b3} (l_3 + l_{3b}) =$

- 29 (8,3 + 10,227) = 10,472 m, where  $l_{b3} = 29$  m the entire length of the section 1BP of the hump) is equal to  $v_{03\text{from}} = 4,77$  mps. On this section of the hump with a length of  $l_{3\text{from}} = 10,472$  m (in Table 1: 102,59 m) during  $t_{3\text{from}} = 2,117$  s, the car moves equidistant at  $a_{3\text{from}} = 0,166$  mps<sup>2</sup>, the speed of its exit from this section  $v_{03\text{from}} = 5.122$  mps or 18,44 km/h.
- 4. Intermediate section (IN) of the hump length  $l_{\rm in} = 41,27$  m (in Table 1: 143,86 m). The slope of the hump is  $\psi_{04} = 0,011$  rad. (11 ppm). It also considers the movement of the car in two stages [15]: before and after the switch.
- 4.1. The speed of the entrance of the car (initial speed) to the intermediate section (IN) of the hump 14 = 20,001 m to the switch is equal to  $v_{04} = 5,122$  mps. On the section of the roller coaster during the time  $t_4 = 3,721$  s, the car moves with an acceleration  $a_4 = 0,136$  mps<sup>2</sup>, the speed of its exit from this section  $v_4 = 5,569$  mps or 20,3 kmph.
- 4.2. The speed of the entrance of the car (initial speed) to the IN section with a length of  $l_{40} = 21,271$  m after the switch is equal to  $v_{042} = 5,569$  mps. At the same time, the acceleration of the car  $a_{40} = 0,13$  mps<sup>2</sup> and this section of the car passes during  $t_{40} = 3,626$  s with the speed of the car leaving this section  $v_{42} = 6,1$  mps or 22,0 kmph.
- 5. The second braking position (2BP) of the hump length  $l_{2bp} = 31,0$  m. The slope of the hump is  $\psi_{05} = 0,010$  rad. (10 ppm). Similarly to section 1BP, section 2BP, the car also passes in three stages [15]: first, the car passes part of the length of the wheelbase, then it is braked by the car retarder and then it rolls down the remaining length of the retarder.
- 5.1. The speed of the entrance of the car (initial speed) to the section of the wheelbase (WB) 2BP of the hump (up to the car moderator) with a length of 15 = 10,401 m is equal to  $v_{05} = 6,1$  mps. On this section of the hump, the acceleration of the car  $a_5 = 0,127$  mps<sup>2</sup>, the travel time  $t_5 = 1,675$  s. and the exit speed of the car from this section  $v_5 = 6,315$  m/s or 22,73 kmph.
- 5.2. The speed of the entrance of the car (initial speed) to the section 2BP of the hump (ZB) with a length of  $l_{5b} = 7,458$  m (the braking path of the car) is equal to  $v_{05b} = 6,315$  mps. On this section of the hump, during braking  $t_{5b} = 1,6$  s, the car moves equidistant with acceleration  $a_{5b} = -2,067$  mps<sup>2</sup> and sliding speed  $v_{5b} = 3,01$  mps or 10,8 kmph.
- 5.3. The speed of entry of the car (initial speed) for the remaining length of the section 2BP (FROM) 15from = 13,142 m (15from = 31 (10,401 + 7,458) = 13,142 m, where  $l_{b5} = 31$  m the entire length of the section 2BP of the hump) is equal to  $v_{05\rm from} = 3,01$  mps. On this section of the hump with a length of 15from = 13,142 m during  $l_{\rm 5from} = 4,027$  s, the car moves equidistant with acceleration  $a_{\rm 5from} = 0,127$  mps<sup>2</sup>, the speed of its exit from this section  $v_{\rm 5from} = 3,518$  mps or 12,7 kmph.

- 6. The switch zone (SZ) with a length of  $l_{\rm sz} = 86,69$  m. The slope of the hump is  $\psi_{06} = 0,002$  rad. (2 ppm). Here we consider the movement of the car in four stages: before and after the first switch (arrow), after the second arrow and after the third arrow.
- 6.1. The speed of the entrance of the car (initial speed) to the section of the NW with a length of 16 = 16,0 m to the first arrow is equal to  $v_{06} = 3,518$  mps. On this section of the hump, the movement of the car, unlike [14], is equidistant at  $a_6 = 0,048$  mps<sup>2</sup>, the travel time  $t_6 = 4,414$  s and the speed of the car's exit from this section  $v_{60}=3,731$  mps or 13,4 kmph.
- 6.2. The speed of the entrance of the car (initial speed) to the section of the SZ after the first arrow with a length of  $l_{6\text{s}1} = 25,69$  m is equal to  $v_{06\text{s}1} = 3,731$  mps. At the same time, the movement of the car is equidistant with acceleration  $a_{6\text{s}1} = 0,041$  mps<sup>2</sup> and this section of the car passes during  $t_{6\text{s}1} = 6,641$  s with the speed of the car's exit from this section  $v_{6\text{c}1} = 4,0$  mps or 14,4 kmph.
- 6.3. The speed of the entrance of the car (initial speed) to the section of the SZ after the second arrow with a length of  $l_{6s2} = 21,0$  m is equal to  $v_{06s2} = 4,0$  mps. At the same time, the car moves equidistant with acceleration  $a_{6s2} = 0,041$  mps<sup>2</sup> and this section of the car passes during  $t_{6s2} = 5,11$  s with the speed of the car leaving this section  $v_{6c2} = 4,214$  mps or 15,2 kmph.
- 6.4. The speed of the entrance of the car (initial speed) to the section of the SZ after the third arrow with a length of  $l_{6\text{s}3} = 24.0$  m is equal to  $v_{06\text{s}3} = 4.214$  mps. At the same time, the movement of the car is equidistant with acceleration  $a_{6\text{s}3} = 0.041$  mps<sup>2</sup> and this section of the car passes during  $t_{6\text{s}3} = 5.545$  s with an exit speed  $v_{6\text{s}3} = 4.442$  mps or 16.0 kmph.
- 7. The first section of the sorting track (ST1) with a length of  $l_{st1} = 59,18$  m. The slope of the hump is  $\psi_{07} = 0,0016$  rad. (1,6 ppm). The speed of entry of the car (initial speed) to this section is  $v_{07} = 4,442$  mps. At the same time, the movement of the car, equidistant with acceleration  $a_7 = 0,044$  mps and this section of the car, passes at a speed of  $v_7 = 4,49$  mps or 18,0 kmph during  $t_7 = 12,549$ .
- 8. Park mechanized braking position (3BP) humps with a length of  $l_{3bp} = 14.5$  m. The slope of the hump is  $\psi_{08} = 0.0015$  rad. (1.5 ppm). Unlike sections 1BP and 2BP, the 3BP section of the car passes in two stages: first, the car passes part of the length of the wheelbase, then it is braked by a car retarder.
- 8.1. The speed of the entrance of the car (initial speed) to the section of the wheelbase (WB) 3BP of the hump (up to the car moderator) with a length of  $l_8 = 6,25$  m is equal to  $v_{05} = 4,9$  mps. On this section of the hump, the acceleration of the car  $a_8 = 0,041$  mps<sup>2</sup>, the travel time  $t_8 = 1,246$  s and the exit speed of the car from this section  $v_8 = 5,04$  mps or 18,15 kmph.
- 8.2. The speed of the entrance of the car (initial speed) to the section 3BP of the hump (ZB) with a length of  $l_{8b} = 3,965$  m (the braking path of the car) is equal

to  $v_{08b} = 5,04$  mps. On this section of the hump, during braking  $t_{8b} = 1,0$  s, the car moves equidistant with acceleration  $a_{8b} = -2,15$  mps<sup>2</sup> and sliding speed  $v_{8b} = 2,89$  mps or 10,4 kmph.

9. The second section of the sorting track (ST2) with a length of  $l_9 = 51,285$  m. The slope of the hump is  $\psi_{09} = 0,0006$  rad. (0,6 ppm). The speed of the entrance of the car to this section  $v_{09} = 2,89$  mps. This section of the hump car passes in time t9 = 16.182 s. In this case, the acceleration and speed of the car are equal to a9 = 0.034 mps2 and  $v_9 = 3.448$  mps or 12.4 kmph. As can be seen, the collision speed of the car "with a group of standing cars" is more than 2 times (12,4 kmph) higher than the permissible (5 kmph) [19]. Hence it is clear that in the sorting park there is a kind of "hard" collision of the car "with a group of standing cars", which is unacceptable. It is for this reason that brake shoes are used in practice in the sorting park.

10. The area of installation of brake shoes of the sorting park (ZBSh). If the brake shoe is installed at a distance of 5 m from the design point (DP), then the car moves equidistant with acceleration  $a_{9\text{sh}} = -1.817 \text{ mps}^2$  and after  $t_9 = 1.88 \text{ s}$ , the car stops  $v_{9\text{sh}} = 0$  before reaching DP, which is extremely undesirable, since in this case it is necessary to perform additional maneuvering work to eliminate "windows". If the brake shoe is installed at a distance of 3.0 m from the design point (DP), then the car moves equidistant with the same acceleration  $a_{9\text{sh}} = -1.817 \text{ mps}^2$  and after  $t_{9\text{sh}} = 1.35 \text{ s}$  its speed becomes equal to  $v_{9\text{sh}} = 0.993 \text{ mps}$  or 3.58 kmph, which is less than the permissible (5 kmph) [19]. At the same time, there is a "soft" impact "with a group of standing wagons" on the sorting fleet, which is acceptable.

Now, using the data, we will construct a graphical dependence of the change in the acceleration of the car  $a_k$  along the length  $l_j$  of the descent part of the sorting hump when exposed to the force of a tailwind of small magnitude  $F_{rBx}$ , taking into account the strength of resistances of all kinds r. (fig. 1).

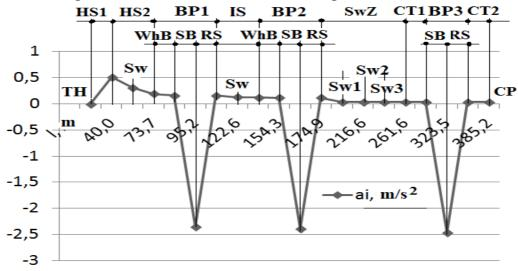


Fig. 1. Graphical changes in the acceleration of the car along the length of the descent part of the sorting hump, taking into account the strength of the resistance

Fr.

From Fig. 1 it is clear that in the braking zones the car moves equidistant, for example, in sections 1BP, 2BP and ZBSh, where linear accelerations have negative values.

Similarly,  $a_k = f(l_j)$ , using the data, it is possible to construct graphical dependencies  $t_k = f(l_j)$  (Fig. 2) and  $v_k = f(l_j)$  (Fig. 2).

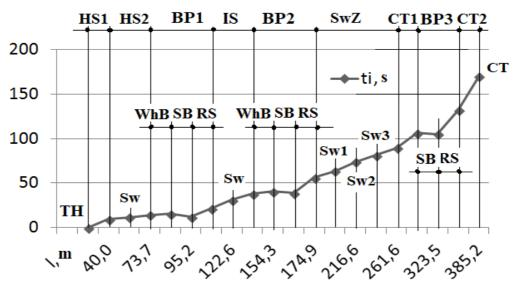


Fig. 2. Graphical changes in the time of movement of the car along the length of the descent part of the sorting hump, taking into account the strength of the resistance  $F_{\rm r}$ .

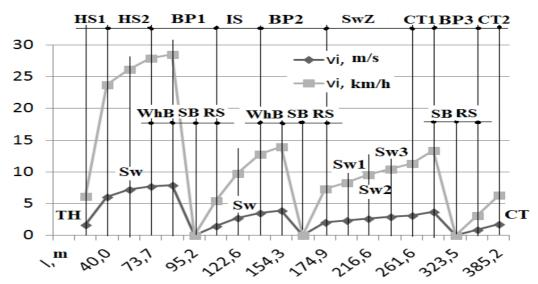


Fig. 3. Graphical changes in the rolling speed of the car along the length of the descent part of the sorting hump, taking into account the resistances of the force  $F_r$ .

The designations in Fig. 2 and 3 are the same as in Fig. 1.

From Fig. 3 it is clear that in the braking zones there are decreases in the sliding speed of the car, for example, in sections 1BP, 2BP and ZBSh, where linear accelerations have negative values (see Fig. 1).

#### **CONCLUSIONS**

- 1. Based on previously performed studies [1], for the first time, the results of calculations of linear accelerations of a wagon with its equally accelerated and/or equally slow motion on various sections of the sorting hump are presented in tabular form.
- 2. The analysis of the presented graphical dependences of the travel time and the rolling speed of the car on various sections of the sorting hump made it possible to note that in the case of impact on the car with a load, the projection of the force of a tailwind of small magnitude  $F_{rbx}$ , taking into account the strength of resistances of all kinds (medium, arrows, curves, snow and frost)  $F_r$ . the speed of collision of the car "with a group of standing wagons" more than 2 times (12,4 kmph) exceeds the permissible (5 kmph) [19]. Hence it is clear that in the sorting park there is a "hard" collision of the car "with a group of standing cars", which is unacceptable. It is for this reason that brake shoes are used in practice in the sorting park. If the brake shoe is installed at a distance of 3,0 m from the design point, the car will reach "a group of standing cars" in the sorting park in 1,35 seconds at a speed of 3,58 kmph less than the permissible (5 kmph) [19]. At the same time, there is a "soft" impact "with a group of standing wagons" on the sorting fleet, which is acceptable.

#### Literature

- 1. Prokop, J. & Myojin, Sh.: Simulation of Hump Performance in Railroad Classification Yard. Yard. Memoirs of the Faculty of Engineering, Okayama University. 1993. Vol. 27. No. 2. P. 59-71.
- 2. Zhang C. Wei Y., Xiao G., Wang Z., Fu J.: Analysis of Hump Automation in China. Proc. of Second Intern. Conf. on Transportation and Traffic Studies, 2000, pp. 285-290. doi: 10.1061/40503(277)45.
- 3. Bardossy M. Analysis of Hump Operation at a Railroad Classification Yard // In Proceedings of the 5th International Conference on Simulation and Modeling Methodologies, Technologies and Applications (SIMULTECH-2015) p. 493-500. DOI: 10.5220/0005546704930500.
- 4. Nils Boysen, Simon Emde, Malte Fliedner The basic train makeup problem in shunting yards // OR Spectrum January 2016, Volume 38, Issue 1, pp 207–233.
- 5. Chenxu Lu, Jin Shi Dynamic response of vehicle and track in long downhill section of high-velocity railway under braking condition // Advances in Structural Engineering. 2019. doi.org/10.1177/1369433219870573.
- 6. Dick, C. T., Dirnberger, J. R. (2014). Advancing the science of yard design and operations with the CSX hump yard simulation system. Proceedings of the 2014 Joint Rail Conference, 1–10.
- 7. S.O. Bantyukova Trains Breaking-up Safety Control at Hump Yards // Eastern-European Journal of Enterprise Technologies. Vol 3, No 3(75) (2015)
- 8. Organization for Co-Operation between Railways (OSJD) // Operational and Technical Requirements for the Hump Yards. P 840. Warsaw, 2018.
- 9. Bobrovskyi V., Kozachenko D., Dorosh A., Demchenko E., Bolvanovska T., Kolesnik A.: Probabilistic Approach for the Determination of Cuts Permissible Braking Modes on the Gravity Humps. Transport Problems. 2016. Vol. 11, Issue 1, pp. 147-155. doi: 10.20858/tp.2016.11.1.14.
- 10. Djabborov S., Saidivaliev S., Abdullaev B., Abdullaev R., Tursunkhodzaeva R. Mathematical model of the dynamics of a freight car on the descent part of the marshaling yard Neuroquantology, october 2022, volume 20, issue 12, page 3025-3036. doi: 10.14704/nq.2022.20.12.nq77301
- 11. Turanov Kh.T. O podhode k opredeleniyu nekotoryh kinematicheskih parametrov dvizheniya vagona na tormoznyh poziciyah sortirovochnyh gorok / Kh.T. Turanov, A.A. Gordienko, Sh.U. Saidivaliev // International Journal of Advanced Studies. 2018, Vol 8, №4. S. 122 136. DOI: 10.12731/2227-930X-2018-4-122-136. ISSN 0236-1914.
- 12. Dmitro Kozachenko, Vladymyr Bobrovskyi, Yvgen Demchenko.: A method for optimization of time intervals between rolling cuts on sorting humps. Journal of Modern Transportation, Vol. 26, Iss. 3, Pp. 189-199 (2018). https://doi.org/10.1007/s40534-018-0161-2.

- 13. Turanov, Kh.T., Gordienko, A.A.: Mathematical description of the movement of the car in sections of brake positions of the hump. Transp. Urals. 2(57), 3–8 (2018). https://doi.org/10.20291/1815-9400-2018-2-3-8. ISSN 1815-9400.
- 14. O. Polach, Creep forces in simulations of traction vehicles running on adhesion limit. Wear, 258(1), pp992- 1000, 2005
- 15. K. Turanov, A. Gordienko, S. Saidivaliev, S. Djabborov. Designing the height of the first profile of the marshalling hump. E3S Web of Conferences, Vol. 164, 03038 (2020). https://doi.org/10.1051/e3sconf/202016403038
- 16. K. Turanov, A. Gordienko, S. Saidivaliev, S. Djabborov. Movement of the wagon on the marshalling hump under the impact of air environment and tailwind. E3S Web of Conferences, Vol. 164, 03041 (2020). https://doi.org/10.1051/e3sconf/202016403041
- 17. Turanov K., Gordienko A., Saidivaliev S., Djabborov S., Djalilov K. (2021) Kinematic Characteristics of the Car Movement from the Top to the Calculation Point of the Marshalling Hump. In: Murgul V., Pukhkal V. (eds) International Scientific Conference Energy Management of Municipal Facilities and Sustainable Energy Technologies EMMFT 2019. EMMFT 2019. Advances in Intelligent Systems and Computing, vol 1258. Springer, Cham. https://doi.org/10.1007/978-3-030-57450-529
- 18. K.T. Turanov, S.U. Saidivaliev, D.I. Ilesaliev. Determining the kinematic parameters of railcar motion in hump yard retarder positions / K.T. Turanov, S.U. Saidivaliev, D.I. Ilesaliev // Structural integrity and life vol. 20, no 2 (2020), pp. 143–147.
- 19. Shukhrat *Saidivaliev*, Ramazon *Bozorov*, Elbek *Shermatov*. Kinematic characteristics of the car movement from the top to the calculation point of the marshalling hump. E3S Web of Conferences *264*, 05008 (2021) <a href="https://doi.org/10.1051/e3sconf/202126405008">https://doi.org/10.1051/e3sconf/202126405008</a>
- 20. Khabibulla Turanov, Elena Timukhina and Andrey Gordienko. Mathematical Description of the Car's Movement on The Descent Part of the Hump. TransSiberia 2019, AISC 1115, pp. 703–716, 2020. <a href="https://doi.org/10.1007/978-3-030-37916-2">https://doi.org/10.1007/978-3-030-37916-2</a> 69.
- 21. Kotenko, A.G., Sattorov, S.B., Nehoroshkov, V.P., Timuhin, K.M. Model for forecasting the dynamics and growth of the throughput of the Central Asian transport corridor lines. Journal of Physics: Conference Series, 2021, 2131(3), 032102. <a href="https://doi.org/10.1088/1742-6596/2131/3/032102">https://doi.org/10.1088/1742-6596/2131/3/032102</a>