

Anti Spoofing Using Convolution Neural Network

Avani Khatri, Sakshi Agrawal and Mrs.A.Helen Victoria

EasyChair preprints are intended for rapid dissemination of research results and are integrated with the rest of EasyChair.

April 1, 2022

Anti Spoofing Detection using CNN

Submitted by

RA1811031010122 Avani Khatri RA1811031010089 Sakshi Agrawal Mrs A. Helen Victoria

ABSTRACT

Biometric technology presents several advantages over classical security methods based on information (PIN, Password, etc.) or physical devices (key, card, etc.). However, providing the sensor with a fake physical biometric can be an easy way to overtake the system's security. Fingerprints, in particular, can be easily spoofed from common materials, such as gelatin, silicone, and wood glue. Therefore, a safe fingerprint system must correctly distinguish a spoof from an authentic finger. Different fingerprint liveness detection algorithms have been proposed, and they can be broadly divided into two approaches: hardware and software. The primary purpose of a fingerprint recognition system is to ensure reliable and accurate user authentication, but spoof attacks can jeopardize the security of the recognition system itself. Specifically, we propose a deep convolution neural network-based approach utilizing local patches centred and aligned using fingerprint minutiae. The current experimental results on three public-domains LivDet datasets show that the current approach does not provide the stateof-the-art accuracy in fingerprint spoof detection for intra-sensor, cross-material, cross-sensor, and well cross-dataset testing scenarios. The earlier fingerprint spoofing system was based on LBP (local binary pattern). However, this does not ensure total security. So, in the new proposed system, we are trying to implement spoof detection using minutiae centred patches. Using this method for fingerprint spoof detection, we will observe a significant reduction in the error rates for different spoof attacks. The proposed system includes scanning and processing of minutiae centred patches. This approach includes an offline training stage and an online testing stage. The offline training stage involves Detecting minutiae in the sensed fingerprint image (live or spoof). Extracting local patches centred and aligned using minutiae location and orientation, respectively. Training models on the aligned local patches. The spoof detection decision is made during the testing stage based on the average spoofness scores for individual patches output from the model.

Team Members: -

RA1811031010122 Avani Khatri RA1811031010089 Sakshi Agrawal

TABLE OF CONTENTS

CHAPTER NO:	TITLE:	PAGE NO:
	• ABSTRACT	
	LIST OF TABLES	
	LIST OF FIGURES	
	LIST OF SYMBOLS	
	LIST OF ABBREVIATIONS	
1.	INTRODUCTION	6-11
	1. Spoofing	
	2. Spoof Detection	
	3. Liveliness Detection	
	Classes of Liveliness Detection	
	Perspiration	
	Attacks	
	Types of Attacks	
	Attacks involving Real Fingerprint	
	Applications	
2.	LITERATURE SURVEY	12-17
	Literature Survey Table	
	Inference from Literature Survey	
	Current Spoof Detection Methods	
	Gaussian Pyramid Filter	
	Local Binary Pattern	
	Support Vector Machine	
3.	PROPOSED METHODOLOGY	18-23

	Minutian Desert Detterm	
	Minutiae Based Pattern	
	Minutiae Description	
	Minutiae Features	
	Minutiae based Fingerprint Recognition	
	Minutiae Based Fingerprint Recognition	
	Unthinned Binarized Image	
	3.2.3 Thinned Binarized Image	
4.	ARCHITECTURE DIAGRAM	24-25
	4.1 Hardware and Software	
5.	MODULE DESCRIPTION	26-30
	Using Minutiae in Identification	
	Currently used method	
	Proposed reconstruction Strategy	
	Fingerprint spoof busting	
	Convolution Neural Network	
	Elaboration	
6.	Conclusion	31
7.	References	32

LIST OF TABLES

TABLE NO.TITLE

- 1. List of Symbols and Abbreviations
- 2. Literature Survey

LIST OF FIGURES

FIG NO:	DESCRIPTION			
1.	Differences between Live and Fake Fingerprints			
2.	Working of LBP			
3.	Working of SVM			
4.	Fingerprint showing its features			
5.	Features present in a fingerprint			
6.	Fingerprint features			
7.	Minutiae Extraction Techniques			
8.	Run Based Model			
9.	Architecture Diagram			
10.	Components of Architecture diagram			
11.	Score based on Minutiae Features			
12.	Working for CNN on Fingerprint			

LIST OF SYMBOLS AND ABBREVIATIONS

- LPQ Local phase Quantization
- OCT Optical coherence tomography
- BSIF Binarized Statistical Image Features
- WLD Weber Local Descriptor
- ANN Artificial Neural Network
- RNN Recurrent Neural Network
- CNN Convolution Neural Network

CHAPTER 1

INTRODUCTION

Biometric technology is a more secure and reliable system in the present technology. However, these systems can be overtaken by proving the hardware a fake fingerprint. Fingerprints can be effectively satirized from regular family materials, such as gelatin, wood paste, and silicone. Hence, distinguishing a fake fingerprint from an original one must be a feature of a safe fingerprint-based security system. Many fingerprint liveliness detection algorithms have been projected before, and they can be generally divided into hardwarebased and software-based. The most significant motivation behind a fingerprint acknowledgement framework is to ensure a dependable and exact technique that will give client validation, yet farce assaults can imperil the very security of the acknowledgement framework itself. Hence, we prose a new method involving minutiae-based centred and aligned patches. So, we are trying to implement spoof detection using minutiae centred patches in this new system. Using this method for fingerprint spoof detection, we expect to witness a significant lessening in the error rates for different spoof attacks.

In contrasted and other science acknowledgement advances, such as palm prints, iris, cornea, face, and voice acknowledgement, finger impression acknowledgement is a superior ID in its all-inclusive and perpetual uniqueness. In our day-to-day activities, we come across several activities that require fingerprint recognition as a method of security detection and authentication. Some of the very imports sectors employ this security, such as money transactions, security on the borders, unlocking a smartphone. The system's reliability to the different types of attacks is of concern. Normally accessible materials, for example, gelatin, silicone, etc., have been used to produce spoofs in a fingerprint equipped for going around a fingerprint acknowledgement framework security with a detailed achievement rate of over 70%. The spoofing techniques are expected to impede different types of attacks on the fingerprint validation frameworks, expanding the security and client trust in such frameworks.

The different enemies of satirizing approaches in writing can be comprehensively arranged into equipment based and programming based. The equipment-based arrangements require the utilization of sensors to identify the qualities of imperativeness, for example, bloodstream, skin bending, scent, etc.

The product-based arrangement regularly uses one of the accompanying methodologies:

- (I) Anatomical highlights (for example, pore areas and their circulation),
- (ii) Physiological highlights (for example, sweat)
- (iii) Surface-based highlights (for example, local Phase Quantization (LPQ))

This proposed system consolidates the checking and planning of minutiae centred patches. This approach fuses two stages, an online testing stage and a disengaged planning stage. The The disengaged getting ready stage incorporates Detecting minutiae in the identified fingerprint picture. Then, removing close-by fixes is engaged and balanced independently using the minutiae's region and presentation. Getting ready of models on the balanced close-by fixes is performed.

SPOOFING

Spoofing, when all is said in done, is a false or malicious practice in which correspondence is sent from a dark source. Spoofing here alludes to the phony detour into an unlawful client's fingerprint-based biometric framework by using a phony fingerprint by repeating that of an unapproved client. These antiques can be produced using different materials like earth, gelatin, silicon, etc. The whole procedure of making phony fingerprints should be possible with or even without collaboration and achieve simple access to a profoundly verified society. One may get somebody's close to home data by claiming to be an authentic business, a neighbour, or some other honest gathering.

SPOOF DETECTION

Finding out whether a fingerprint is real or not from a person is known as "spoof detection". This has transformed into a troublesome problem for all researchers and analysts. There are two different methods for this:

- a. Hardware-based
- b. Software-based.

The fingerprint pattern is unique for each person, and every finger is in a like manner interesting to a similar individual. There are distinctive unbending valley designs that can perceive the complexity among certified and fake fingerprints.

Alternatively, add-on liveliness may be incorporated into the existing setup, which would enhance the security check and make the system more sophisticated in terms of the spectrum of checked features.

This may include, for example, a heat sensor to make sure that an actual live finger is in place on the sensor, which checks for the normal range of the human body's temperature. Another method is using a pulse sensor in tandem with the fingerprint sensor, which would make the liveliness detection results more authentic.

LIVELINESS DETECTION

Liveliness detection is any method used to identify a spoof attach by deciding if the wellspring of a biometric test is a live individual or a phony portrayal. This is practised through calculations that break down information gathered from biometric sensors to decide if the source is live or duplicated.

CLASSES OF LIVELINESS DETECTION:

Active: Prompts the customer to play out an action that cannot be successfully rehashed with a spoof. It might be in like manner incorporate unique modalities, for instance, keystroke examination or speaker acknowledgement. The last may separate the advancement of a mouth from choosing vivacity.

Passive: Uses figuring to recognize markers of a non-live picture without customer affiliation. Catch of great biometric data amid enrolment improves the execution of planning and enthusiasm acknowledgement figuring.

These two classes might be best in different situations; however, their performance is the best when both of these parts work together.

PERSPIRATION

The sweat structure relies on a high multifaceted nature in the dielectric resolute. Due to sweat on the outer layer of the skin, liveliness detection becomes a problem as the fingerprint patterns are not easily detected. Thus, to get the real orlive Fingerprint, we must keep in mind that the perspiration is very less in the circumstances when we are going for fingerprint detection.

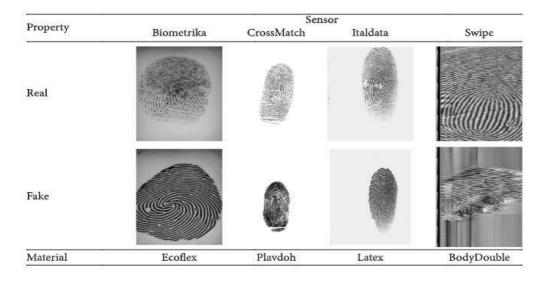


Figure 1: Differences between Live and Fake Fingerprints **ATTACKS**

TYPES OF ATTACKS

• Using fake Fingerprint:

This is the most common attack. A genuine biometric portrayal is put on the gadget to accomplish the confirmation, yet on the off chance that such portrayal has been gotten in an unapproved way, for example, making a phony sticky finger, at that point, it is considered as a spoofing action.

• Interfere with signals.

A digitized signal, which is recently selected and put away inside the database, is replayed in the framework along these lines evading the security device.

• Interfere with the features present:

Attacks can also happen during the transmission.

- Attacking the enlistment focus: The enlistment module is likewise defenceless against spoof assaults, for example, those portrayed in the past focus.
- Attacking the channel:

Amid the transmission, an incorrect format replaces the layout created amid the enlistment.

•Tampering with put away formats:

A format recently put away in the database can be adjusted and utilized subsequently as undermined layout.

•Matcher corrupting:

A pre-chosen score put away in a database is created in the coordinating extraction module utilizing some sort of infection.

•Attacking the channel:

A fake format replaces the layout recently put away layout in the database during the transmission between the database and the coordinating module

• Module choice is overridden:

The after-effect of the choice module can be changed and utilized for the complete substitution of the yield got beforehand.

•Application attack:

The product application can also be attacked, and thus, genuine preventive estimates must betaken to avert them.

ATTACKS INVOLVING REAL FINGERPRINT

• Registered Fingerprint:

The most elevated hazard is that a real client is constrained. One type of hazard is that a real client is constrained to nod off with a dozing drug to utilize his/her live finger. There are some hindrance strategies against relative infringement; for instance, joining the standard one-of-a-kind finger impression approval with another methodology, for example, regular usage of PIN and recognizing evidence cards, can be valuable to forestallsuch infringement.

- Unregistered Fingerprint:
- An assault against check systems by an impostor with his/her very own biometrics is suggested as a non-effort fake. By and large, the precision of approval of fingerprint structures is surveyed by the sham rejection rate (FRR) and false affirmation rate (FAR) as

Referenced in the past parts. FAR is an important pointer for the security against such procedure (in light of how a not enrolled finger is used for affirmation). Furthermore, fingerprints are normally sorted out into certain classes. If an assailant comprehends what class they picked finger is, a not enlisted finger with an equivalent class (for example, essentially indistinguishable point of reference) can be utilized for the confirmation at the scanner. For this situation, in any case, the likelihood of insistence might be specific when separated and the common FAR.

• Several patches of the same finger:

A terrible assault may be performed with the finger dies-joined from the hand of a genuine customer. Notwithstanding whether it is the finger dies-joined from the customer's half-rotted dead body, the attacker may use, for criminal purposes, a coherent bad behaviour disclosure strategy to clarify (and improve) its Fingerprint.

• Enrolled finger clones:

It might be communicated that undefined twins do not have a comparative fingerprint, and the identical would be substantial for clones. The reason is that fingerprints are not used by any means chosen genetically but rather by the case of nerve improvement in the skin. In this manner, such precedent is not equivalent despite undefined twins. Regardless, it will generally be communicated that fingerprint differ in indistinct twins, anyway, just to some degree uncommon. If the inherited clone's Fingerprint resembles the enrolled finger, an attacker may try to mislead fingerprint systems by using it.

• Enrolled finger artificial cloning:

Practically certain ambushes against fingerprint systems may use a phony finger. A phony finger can be conveyed from a printed fingerprint made by a copier or a DTP technique comparably as-fabricated reports. If an attacker can make a type of the chosen finger by honestly showing it, he can finally, in like manner, make a fake finger from a suitable material. He may, in like manner, make a type of the chosen finger by making a 3D model reliant on its different Fingerprint. If an assailant can make a phony finger that can cheat a fingerprint framework, one of the countermeasures against such snare is undeniably settled on the distinctive confirmation of vivacity.

• Others:

A few aggressors may utilize blunders such as chilling off to delude the framework. This framework is wonderful as a "flaw-based strike" (for example, renouncement of association) and might be done by utilizing one of the late referenced strategies. Additionally, a unique engraving picture might be made foreseeing as an adornment on the scanner surface, on the off chance that we shower some exceptional material on such surface.

1. APPLICATIONS

There are many areas where biometric security is given a very high preference. There are several areas where fingerprint security is being used, and due to this, spoofing security breaches can happen and might result in larger damages. Some of those areas are:

- Biometric Security
- Border Control/ Airport
- Consumer/ Residential
- Financial
- Mobile and other devices
- Healthcare biometrics
- Law Enforcement
- Time and attendance

Thus, the fingerprint spoof detection model can help us eliminate all the different types of attacks possible. It is very important to maintain data security, and one of the most promising methods to secure the data is fingerprinting. Thus, the spoofing must be removed, and this method of minutiae detection and then identifying fake and original fingerprints serve the idea in quite a better manner.

CHAPTER 2

LITERATURE SURVEY

2.1 LITERATURE SURVEY TABLE

S.	Year of Publication	Author's	TITLE	Algorithm	Drawbacks	Future works
No		Name				
1.	2018	Elham Tabassi, Tarang Chugh, Debayan Deb, and Anil K. Jain	Altered Fingerprints: Detection and Localization	TrainaGenerativeAdversarialNetwork (GAN)to synthesizeAlteredfingerprints.	The model proposed cannot be used for behavioural evaluation of fingerprint readers in Operational scenarios and the false detection rate are yet high.	A robust and accurate method for altered fingerprint detection is critical to ensure the security of widely deployed AFIS in a variety of government and commercial applications.
2.	2009	Chunfeng Jiang, Yulan Zhao, Wei Xu,	Research on Fingerprint Recognition	Freeman chain code derivation to describe the extracted fingerprint ridge, matching based on fingerprint ridge contour	Specific microcomputers and devices are required for the recognition.	The fingerprint algorithm of the article could withdraw the ridge and the valley line branching point information of the fingerprint image more accurately and could omit the false Characteristic point caused by extraction end

						Point.
3.	2015	Kai Cao and Anil K. Jain,	Learning Fingerprint Reconstruction: From Minutiae to Image	Fingerprint ridge structures are encoded in terms of orientation patch and continuous phase patch dictionaries to improve the Fingerprint reconstruction.	There is still a discrepancy between the reconstructed fingerprint image and the original fingerprint image in terms Of matching performance.	Improve the interoperability of fingerprint templates generated by different combinations of sensors and algorithms,
4.	2016	Sunpreet S. Arora, Kai Cao, Anil K. Jain and Nicholas G. Paulter, Jr.	Design and Fabrication of 3D Fingerprint Targets.	To design and fabricate 3D targets for repeatable behavioural Evaluation of fingerprint readers.	While the targets are used for the structural evaluation of fingerprint readers, they cannot be used for behavioural evaluation of fingerprint readers in Operational scenarios.	Explore generating 3D targets by creating a 3D mould From the 2D calibration pattern and then casting the targets.
5.	2018	Tarang Chugh, Kai Cao, Jiayu Zhou, Elham Tabassi, and Anil K. Jain.	Latent Fingerprint Value Prediction: Crowd-Based Learning.	Crowdsourcing based framework for understanding the underlying bases of value assignment by fingerprint examiners and using it to learn a predictor for quantitative	Directly modelling the relationship between latent features and Value determination does not explain inter-examiner variations.	Extracting more robust latent features, especially minutiae points, for latent value prediction and improving the current prediction model by incorporating

				Latent value assignment.		feature rarity
6.	2017	Kai Cao and Anil K. Jain	Fingerprint Indexing and Matching: An Integrated Approach	Convolution Neural Network (Convent) based fingerprint indexing algorithm. An orientation field dictionary is learned to align fingerprints in a coordinate system and a large longitudinal fingerprint database	The state-of-the- art fingerprint indexing algorithms are primarily based on minutiae that are not robust Too poor- quality fingerprints.	Improving the speed of fingerprint alignment, investigating different Convent architectures and loss functions to improve the indexing accuracy

		1				
7.	2017	Tarang Chugh, Kai Cao and Anil K. Jain	Fingerprint Spoof Detection Using Minutiae- based Local Patches	A deep convolution neural network- based approach utilizing local patches extracted around fingerprint minutiae	The local patch- based approach provides salient cues to differentiate spoof fingerprints from live fingerprints	Able to achieve a significant reduction in the error rates for intra-sensor (55%), cross- material (78%), cross- sensor (17%) as compared to the state-of-the- art on public domain
8.	2018	Dinh-Luan Nguyen, Kai Cao and Anil K. Jain	Robust Minutiae Extractor: Integrating Deep Networks and Fingerprint Domain Knowledge	Demonstrate the effectiveness of using the Fingerprint domain knowledge together with the deep networks.	A non-maximum suppression is proposed as a post-processing Step to boost the performance of the whole framework.	databases. Using larger training set for network training that includes latent images, constructing context descriptors to exploit the region surrounding minutiae

CURRENT SPOOF DETECTION METHODS

Since all unique mark satirizing would come up short of a liveliness location test, this can be utilized as a technique for checking for a security breach. Liveliness recognition is valuable for validation as well as for character sealing. Where biometric confirmation includes checking that the client is a similar individual who at first selected, biometric character sealing can be executed as a major aspect of an onboarding procedure to confirm that the candidate is, in truth, a genuine individual. A model is utilizing a versatile financial application to apply for another record. The individual is not known to the bank, so liveliness discovery can be utilized to affirm that the candidate is not endeavouring to open a false record.

GAUSSIAN PYRAMID FILTER

A picture pyramid is the simple delineation of the picture, and it is a ground-breaking yet fundamental structure that decodes the picture in various objectives. A picture pyramid is a set that begins from a similar interesting picture, and the objectives of the picture relentlessly decrease as a pyramid. A course reviews it down testing until a particular end condition is analysed. A picture pyramid is a movement of pictures sets that are coherently reduced in the condition of a pyramid.

LOCAL BINARY PATTERN (LBP)

Local Binary Pattern (LBP) is quite a way of detecting the features present in a fingerprint. The working of the Local Binary Pattern can be explained in a way that it represents the pixels present on the Fingerprint.

The central idea for structure up the LBP director was that 2-D surface surfaces could be depicted by two correlative measures: neighbourhood spatial precedents and diminished scale separate.

The figure shown below shows how the working of the LBP works.

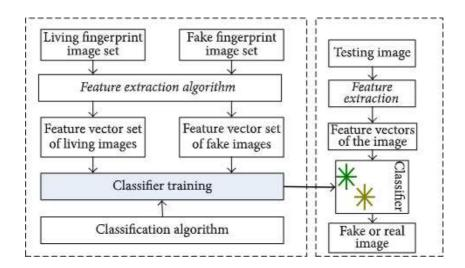


Figure 2: Working of LBP

SUPPORT VECTOR MACHINE

Support Vector Machines (SVM) are broadly utilized to examine PC vision, design acknowledgement, and profound training. The main objective of SVM is discovering the hyperplane of the order prerequisite, and it can separate 2 characterization tests accurately; in the meantime, the arrangement interim is the biggest. The below-given figure demonstrates the ideal line of characterization in straight distinguishable cases.

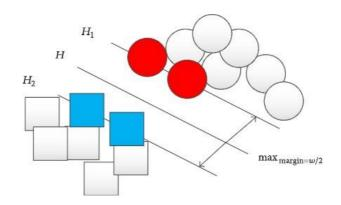


Figure 3: Working of SVM

A fraudster may utilize spoofing attacks to bypass a biometric authentication mechanism to mimic somebody. For instance, to spoof a facial biometric algorithm, they may endeavour to utilize a non-live picture, for example, a video or photo, to imitate a focus on an unfortunate casualty. They may utilize a "gummy finger" made by casting the Fingerprint in clay for fingerprints.

Another sort of presentation assault involves endeavouring to mask a true identity to abstain from being recognized in a biometric look. Individuals may develop facial hair or wear cosmetics and prosthetics that change their appearance, enabling them to trap a one-tonumerous biometric seek. On the other hand, they may endeavour to mangle their fingertips, and either situation would conceivably enable them to enlist more than one identity.

For biometric authentication on an Android cell phone, Google separates between "impostor" attacks and "parody" attacks, with the previous being an endeavour by a fraudster to mimic the unfortunate casualty by masking his or her very own features and the last by utilizing a non-live portrayal, for example, a video or sound recording. Google sets measurements for assault location, with an edge of 7% acknowledge rate or less for solid security; the level of times and attack is not distinguished. This is practically equivalent to a biometric "false acknowledge rate", which speaks to the probability that an individual is inaccurately recognized as a biometric match.

CHAPTER 3 PROPOSED METHODOLOGY

We referred to several previous literatures, and they propose a system that consists of 2 different stages. The first stage requires the person to enter several correct and spoofed fingerprints as a training dataset, while in the testing stage, a new fingerprint is being tested for its liveliness. Based on that, the spoofness score is being found, and this Spoofness score determines whether the Fingerprint is spoofed or live.

MINUTIAE BASED PATTERN

In biometrics, minutiae-based examples are real highlights of a fingerprint utilizing which correlations of one print with another can be made effectively. Minutiae incorporate various highlights: Ridge finishing, Ridge bifurcation, short edge, independent edge, Island, Ridge fenced-in area, Spur, Crossover or Bridge, Delta, Core, and numerous different properties. The fingerprint minutiae designs are separated utilizing the given calculation, and after that, those minutiae are then used to distinguish the spoofness score in a fingerprint.

MINUTIAE DESCRIPTION

Fingerprint recognizable proof has a great utility in various territories, such as scientific science and helps, criminal examinations, etc. The present programmed fingerprint acknowledgement frameworks depend on neighbourhood edge highlights known as minutiae. Consequently, it is critical to precisely check these minutiae and reject the bogus ones for the right location.

The fingerprint pictures are inclined to debase and defilement because of various elements, such as skin varieties and impression conditions, such as scars, soil, moistness, and non-uniform contact with the checking gadget.

Along these lines, it is particularly important to apply picture improvement methods before minutiae extraction. The most significant advance in programmed Fingerprint coordination is to separate the minutiae designs from the caught fingerprint pictures. There exists a wide number of systems for removing fingerprint minutiae, and they are extensively ordered into two sorts – methods that chip away at binarized pictures and the procedures that deal with dark scale pictures.

A fingerprint is a specific example of a mix of edges on the finger surface of a person. An edge is known to be a solitary bent fragment though a valley is a region between two nearby edges in a fingerprint. So essentially, the dull zones of the Fingerprint are considered edges and the white zone between the edges is known as valleys.



Fig 4. Fingerprint showing its features

If there should be an occurrence of a unique finger impression distinguishing proof framework, the caught unique finger impression picture should be coordinated against the put away unique mark layouts of each client put away in the database. This includes a great deal of calculation and hunts overhead, and along these lines, we need a unique mark characterization framework that will push us to limit the extent of the format's database seriously. We have to remove the details highlights and match them against the approaching unique finger impression to achieve this. The layout size of details based on unique mark portrayalis very small, so the greater part of the unique mark recognizable proof frameworks depends on particulars.

MINUTIAE FEATURES

Minutiae focuses are remarkable significant highlights of a fingerprint picture and are utilized to coordinate fingerprints. These minutiae focus is distinguished and utilised to decide a fingerprint picture's uniqueness. A decent quality fingerprint picture can have a scope of 25 to 80 minutiae put together, depending on the fingerprint scanner goals and the arrangement of a finger on the sensor.

All in all, what is the meaning of minutiae? Minutiae can be characterized as the focus in a fingerprint where the edge lines end or fork. So, the minutiae focus is the nearby edge discontinuities and can be of a wide range of sorts. These sorts are -

- Ridge finishing is where the edge closes abruptly.
- Ridge bifurcation is where a solitary edge stretches out into at least two edges.
- Ridge dabs are exceptionally little edges.
- Ridge islands are marginally longer than spots and consume a centre space between two different edges.
- Ponds or Lakes are the unfilled space between two different edges.
- Spurs is an indent projecting from an edge.
- Bridges are the little edges that join two longer contiguous edges.
- Crossovers are shaped when two edges cross one another

The most widely recognized sort of minutiae highlights are edge endings and edge bifurcation since every other kind of minutiae depend on a mix of these two sorts. The figure beneath demonstrates a portion of the basic minutiae designs.




Fig 5. Features present in a fingerprint

MINUTIAE BASED FINGERPRINT RECOGNITION

It is a generally utilized strategy of unique mark portrayal, and its setup is very unmistakable. It is increasingly precise contrasted with other relationship-based frameworks, and the layout measure is littler in particulars based on unique mark portrayal. In this framework, two fingerprints coordinate if their details focus coordinate. Details based unique finger impression system is the foundation of most now accessible finger impression acknowledgement items. Contrasted with other unique finger impressions includes, the minutia points highlight that having to compare introduction maps are particular enough to recognize fingerprints powerfully. Unique mark portrayal utilizing particulars include lessens the mind-boggling issue of unique finger impression acknowledgement to an issue of point design coordinating.

Since the first picture cannot be recreated utilizing just the particulars data, the details based on unique mark distinguishing proof frameworks can likewise help security issues, and the particulars are sufficiently adequate to demonstrate finger singularity. As far as the difference, picture goals and worldwide twisting of the details are progressively steady and vigorous in connection to other unique mark coordinating plans.

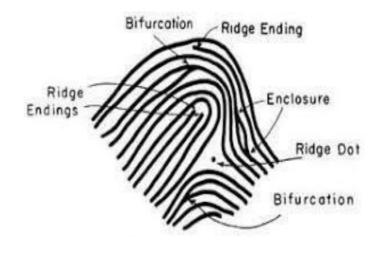


Figure 6: Fingerprint features **MINUTIAE EXTRACTION TECHNIQUES**

The figure demonstrates the distinctive strategies of extraction of minutiae.

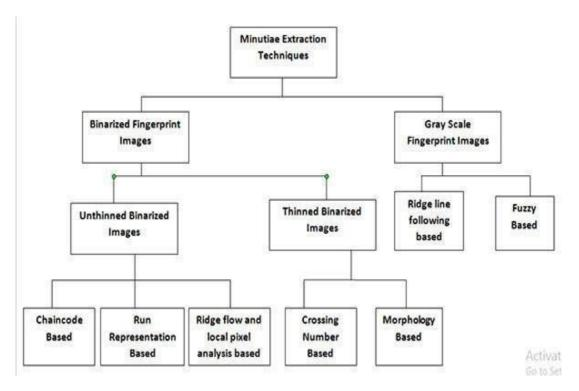


Figure 7: Minutiae Extraction Techniques

UNTHINNED BINARIZED IMAGES

As of now, there are three techniques for extracting minutiae from unthinned binarized pictures. These three systems are:

- Chain code handling
- Run based strategies
- Ridge stream and nearby pixel investigation.

CHAINCODE PROCESSING

This method relies upon the depiction of article frames, and a pixel picture can be recovered totally from its shape. In this methodology, the advances from the white establishment to the dim cutting edge are perceived by checking the image totally and perfect to the left. It is then conveyed as an assortment of structure parts by following the shape anti-clockwise, and each segment addresses a pixel on the structure.

RUN BASED METHOD

This framework relies upon the level and run-length from twofold pictures. After that, the remarkable imprint pictures are outlined by a course of runs and trademark pictures are found by checking the closeness. Only one out of every odd single trademark run is certifiable specifics, and some geometric impediments should check their authenticity.

The underneath outline demonstrates this procedure of minutiae extraction.

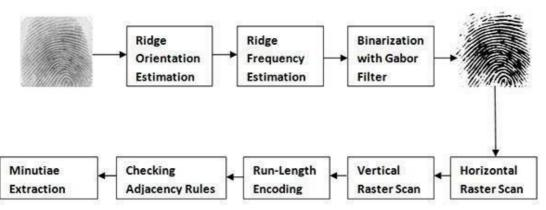


Figure 8: Run Based Method

As appeared above, the picture is pre-handled for improvement. The picture is first extricated from the foundation by portioning it and afterwards standardized to have a defined change. The neighbourhood introduction or edge recurrence about every pixel is determined, and the channel is connected, which improves the edges arranged toward the nearby introduction. Therefore, the difference between the closer view and the foundation edges increments and the clamor adequately diminishes.

The following stage is picture binarization, in which edge esteem is picked, and all of the pixels with some values over the edge are named white while every other pixel is delegated dark. A good limit is chosen by utilizing versatile picture binarization, where an ideal edge is picked for each picture region. As the run-length portrayal lessens memory space and accelerates handling time, it is viewed as effective for parallel or marked pictures

EDGE FLOW

This is a common strategy to expel minutiae from unthinned binarized pictures inside which a 3×3 square shroud is made around each pixel in the special imprint picture, and the ordinaryof pixels is handled.

THINNED BINARIZED IMAGES

This system for extraction is generally called skeletonization based extraction. Here yet again, pre-getting ready systems are associated with overhauling the image, and as illuminated in the above portions, the image is partitioned and binarized. The picture is then reduced using a computation that ousts pixels from edges until the edges are 1 pixel apart. Resulting in removing the minutiae features from the updated, binarized and decreased picture; some post taking care is performed on this last picture to clear out any deceptive minutiae. The frameworks in this order are of 2 sorts:

- Crossing number based
- Morphology based.

CROSSING NUMBER BASED

This is the most extensively used method for minutiae extraction in the reduced binarized pictures class. It is supported over various procedures because of its computational capability and natural straightforwardness. A skeleton picture is used in this system where the edge stream configuration is eight-related.

MORPHOLOGY BASED

These extraction strategies depend on scientific morphology, where a picture is pre-prepared to decrease the exertion in the post handling stage. The picture is pre-prepared with administrators to expel goads, spans and so forth, and after that, the genuine particulars are separated utilizing the morphological change. The administrators are shape administrators, which allow the control of shapes to distinguish proof and synthesise articles and items. The organizing components for the distinctive sorts of particulars in a unique finger impression picture are created by a strategy utilized by the change to remove legitimate details. Extraction from dark scale unique finger impression pictures

Although it is yet being looked into, there are various methods to remove details from dim scale unique mark pictures without diminishing. This procedure has a great deal of pertinence because of the following:

- An incredible arrangement of data may be lost amid the procedure.
- Binarization and diminishing are tedious procedures.
- Diminishing activities present countless particulars.
- The binarization strategies are not especially valuable when connected topictures.

CHAPTER 4

ARCHITECTURE DIAGRAM

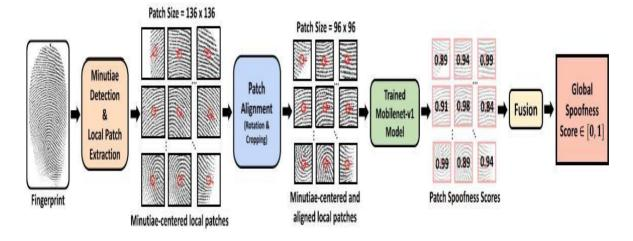


Figure 9: Architecture diagram (Representation Only)

• The above-shown figure shows the architecture diagram of the proposed model. This architecture diagram contains several small steps that, in turn, lead to the spoof detection of the Fingerprint. In the first step, we take a fingerprint, and the features present in the Fingerprint are then extracted. These features are known as the minutiae features. The second step after extracting the minutiae feature is the patchalignment. In this process of patch alignment, the small patches are aligned. The alignment process includes rotating the patches by a certain angle and then cropping out the extra parts of the patches. After this stage, the next step is the training of the model. Since we have got several fingerprints, we can easily train them. We use the convolution neural network to train this dataset. The last or the final stage of this model is the testing stage. This testing stage occurs only after the test stage. After the testing happens, we get a global spoofness score that is a binary score consisting of 0 and 1 only. If the global spoofness score is 0, that means the Fingerprint is the live or the original Fingerprint.

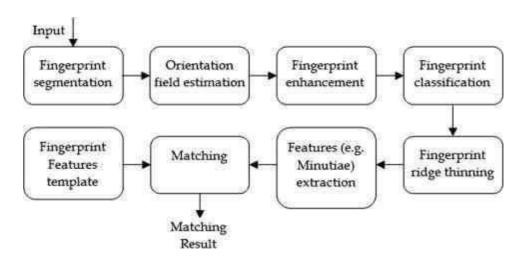


Figure 10: Components of architecture diagram

• 4.1 HARDWARE AND SOFTWARE-BASED APPROACH

- Hardware-based frameworks require a hardware component or the framework. The constraints of hardware-based frameworks are that the hardware components are quite costly and are not easily available, and these limitations are overwhelmed by the product-based methods. The Fingerprint has an exceptional textural design for every individual, and each finger is, in like manner, one of a kind of a similar individual. There are diverse inflexible valley designs that can perceive the differentiation between veritable and fake fingerprints. The proposed work is finished using the database.
- Alternatively, add-on liveliness may be incorporated into the existing setup, enhancing the security check and making the system more sophisticated in terms of the spectrum of checked features.
- This may include, for example, a heat sensor to make sure that an actual live finger is in place on the sensor, which checks for the normal range of the human body's temperature. Another method is using a pulse sensor in tandem with the fingerprint sensor, which would make the liveliness detection results more authentic.

CHAPTER 5 MODULE DESCRIPTION USING MINUTIAE IN IDENTIFICATION

Minutiae focuses are the most distinctive component for fingerprint portrayal and are broadly utilized in Fingerprint coordination all over the place. Entertainment strategies display the requirement for checking fingerprints, improving the configuration interoperability, moreover improving one of a kind finger impression blends. However, there is still an expansive hole between fingerprint images' coordinating execution and comparing recreated fingerprint images. Information about unique mark edge structures is encoded in introduction fix and ceaseless stage fix lexicons to improve the unique mark recreation. The introduction fix lexicon is used to recreate the introduction field from particulars, while the consistent stage fix word reference is utilized to recreate the edge design.

Worldwide highlights are called level-1, such as design type, edge introduction and recurrence fields, and particular focuses. Level-2 includes predominantly alludes to the minutia focuses in a nearby locale; edge endings and edge divergences are the most protuberant kinds of particulars. Next, the dimension 3 highlights incorporate most of the dimensional properties at an exceptionally fine scale, for example, the width, shape, ebb and flow, and edge forms of edges, pores, beginning edges, just as well certain other changeless subtleties. Among three highlights, the game-plan of minutia focuses is viewed as the most unquestionable element and is most typically utilized in novel engraving arranging frameworks. A worldwide standard has been proposed for points of interest design depiction to explain interoperability of planning counts.

FVC, an outstanding electronic computerized assessment stage for unique mark acknowledgement calculations, has set up a benchmark to assess unique mark coordinating calculations utilizing this standard particular layout group. It was trusted that it is preposterous to expect to reproduce a unique finger impression picture given its extricated particulars set. It has been shown that it is conceivable to remake the unique finger impression picture from the particulars; the remade picture can be coordinated with the first unique finger impression picture with a sensible high precision. There is yet room for development in the exactness, especially for sort II assault. The point of unique mark remaking from guaranteed details set is to influence the remade unique finger impression to take after the first unique finger impression.

An effective remaking strategy shows the requirement for verifying unique mark layouts. Such a strategy would likewise be valuable in improving the coordinating execution with ISO layouts, just as tending to the issue of layout operation. This likewise could also be utilized to improvise engineered unique mark remaking and re-establish static unique finger impression images.

At present, utilized techniques for introduction field remaking:

1. A variation of the zero-post model with extra degrees of opportunity to fit the model to the particular headings. In any case, the introduction field remade dependent on the zero-shaft model cannot be ensured when the solitary focuses are not accessible. 2. In a few techniques, many details triplets were proposed to remake the given introduction field in triangles without utilizing the proposed solitary focuses. The calculation utilized generally predicts introduction esteem for each square to improve precision by utilizing the closest minutia in every eight areas.

3. Some methodologies remade the entire introduction field from the details to improve the coordinating execution. Be that as it may, this introduction reproduction approaches, in light of the given details, does not put to utilize any earlier information about the unique finger impression introduction design and may, as an outcome, result in a non-finger impression like introduction field.

CURRENTLY USED METHODS FOR ORIENTATION RIDGE PATTERN RECONSTRUCTION

The other advance in fingerprint recreation is this: edge design remaking. This depends on the remade arrangement field.

•Algorithms connected in specific territories create a halfway skeleton of the Fingerprint, which is acquired by illustrating a succession of splines going through the minutiae. This technique was, without a doubt, additionally improved because of utilizing successive essential convolution to bestow surface like appearance and low-pass separating to get more extensive edges.

•The second methodology is to recreate a full fingerprint picture from minutiae focuses. An image is first instated by adjacent subtleties models, trailed by iterative Gabor filtering with the assessed presentation field and predefined edge repeat to make edge structure.

•Also, a couple of strategies utilized the repeat changed (AM-FM) model to reproduce fingerprints, involving unremitting and twisting phases, thoroughly choosing the edge structure and points of interest. Steady stage amusement is an important development in the AMFM model-based extraordinary finger impression generation in various computations; a model gained the relentless stage.

•Instead of utilizing the planar model, certain calculations reproduced a consistent stage from a double edge design produced utilizing Gabor separating with the remade introduction field and predefined edge recurrence; by subtracting the winding stage from the period of the twofold edge design, the nonstop stage was acquired.

Blunder point: While this methodology guarantees that no spirals will show up in the consistent stage, the constant stage in the wake of expelling all spirals might be very not quite the same as the ideal one as far as edge stream and edge recurrence

PROPOSED RECONSTRUCTION STRATEGY:

Although many fingerprint recreation strategies have been proposed previously, the coordinating execution of the remade fingerprints when contrasted and the first fingerprint pictures, is as yet not near attractive.

A two-word reference is developed for remaking of Fingerprint:

- 1) Introduction fix word reference and
- 2) Persistent stage fixes word reference.

The introduction fix word reference is used to repeat the introduction field from a minutia, while the nonstop stage fix lexicon replicates the edge plan. Instead of repeating endless stage and winding stage surrounding, we propose to recreate fingerprint patches using consistent stage fix word reference and points of interest having a spot with these patches; these patches are ideally chosen to frame a unique finger impression picture. The spoof particulars, which are distinguished in the period of the recreated unique finger impression picture, however not incorporated into the information particulars layout, are then evacuated utilizing the worldwide AF-FM model.

This includes:

1) Earlier information on introduction design, i.e., introduction fix word reference, gives better introduction field reproduction, particularly around solitary focuses.

2) The successive procedure comprises (I) reproducing privately dependent on ceaseless stage fix word reference, (ii) sewing these patches to shape a unique mark picture what is more, (iii) evacuating misleading details. Rather than creating a nonstop stage and then including a winding stage to the nonstop stage internationally, this strategy can more readily protect the edge structure.

FINGERPRINT SPOOF BUSTING

A graphical UI for ongoing unique mark parody identification is created. This enables the administrator to choose a unique finger impression reader and prepare for assessment. The administrator can play out the assessment either on the web or in group mode. An interesting imprint is imaged using the picked pursuer and appears on the interface in this mode. The expelled extraordinary finger impression points of interest and the looking at neighbourhood patches are shown and shading coded subject to their different scores, or it is usually represented in the form of 0 and 1 where 0 represents that theFingerprint is fake 1 represents that the Fingerprint is live. The worldwide spoofness score and the ultimate choice for the information pictures are exhibited on the interface. All unique finger impression pictures inside a predetermined index are assessed in the bunch mode. The UI enables the administrator to outwardly look at the neighbourhood locales of the unique mark featured as live or farce, rather than depending on just a solitary score as yielded by the standard methodologies. Later on, it will reach out to show yields from different

models for a simple examination. A figure is shown below showing the scores or is represented in the form of a percentage.

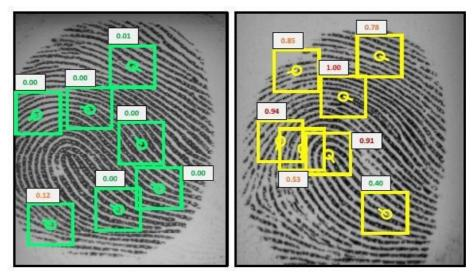


Figure 11: Score based on Minutiae Features

CONVOLUTIONAL NEURAL NETWORK

A convolution neural network combines powerful, phony neural frameworks most regularly associated with separating visual imagery.

Each convolution network frames data for its responsive field. However, related feed-forward convolution neural frameworks can be used to learn to incorporate similarly to request data; this design is not associated with pictures. A very high number of neurons would be the key, even in a particularly shallow design, because of the immense data sizes related to pictures, where each pixel is a significant variable.

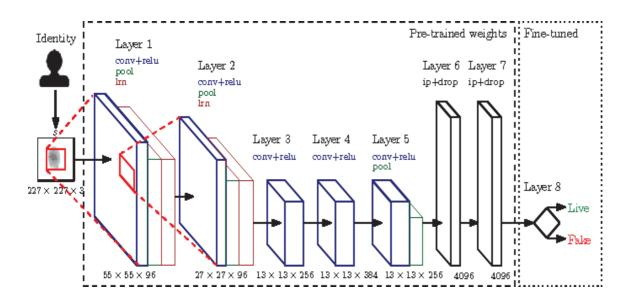


Fig 12: Working of CNN on Fingerprint **ELABORATION**

Depiction of the procedure into neural systems is by the show. Scientifically it is a crossrelationship instead of a convolution (albeit cross-connection is a related activity). This just has criticalness for the records in the network and, consequently, which loads are set on the list.

Each convolution layer within a neural network must have some attributes when programming them:

- Input is a tensor with shape with image height and width attributes.
- A number of the convolution kernels are present.
- Some of the hyper-parameters are the width and height of kernels.
- The depth of the kernels must always be equal to the depth of the image.

POOLING

Convolution frameworks may fuse adjacent or overall layers of the pooling. Neighbourhood joins little groups, ordinarily 2×2 . Overall, pooling follows up on all of the neurons of the convolution layer. Furthermore, pooling may process the most extreme or ordinary.

OPEN FIELD

In neural frameworks, each neuron gets commitment from some regions in the past. Each neuron gets commitment from every segment of the past layer in a related layer. Neurons get commitment from only a constrained subarea of the past layer. The data region f a neuron is called its responsive field. The open field is the entire past layer in a related layer, and the open area is humbler than the entire past layer.

LOADS

Each neuron in a neural framework yields an impetus by giving little ability to the data regarding beginning from the open field in the past layer. The limit associated with the data is controlled by a vector of burdens and an inclination (customarily certified numbers). Training inside a neural framework propels by rolling out unfaltering improvements as per the inclinations and burdens. The vector of burdens and the tendency is a channel that addresses some data segment (e.g., a particular shape). A particular segment of CNN is that various neurons share a comparable channel. This decreases memory impression in light of how a singular inclination and alone vector of burdens is used over each open field sharing that channel, rather than each responsive field having its one-of-a-kind tendency and vector of burdens.

CONCLUSION

A robust and accurate method for fingerprint spoof detection is critical to ensure the reliability and security of the fingerprint authentication systems. This study has utilized fingerprint domain knowledge by extracting local patches centred and aligned using minutiae in the input fingerprint image for training MobileNet-v1 CNN models. The local patch-based approach provides salient cues to differentiate spoof fingerprints from live fingerprints. The proposed approach is expected to significantly reduce the error rates for intra-sensor, cross-material, cross-sensor, and cross-dataset scenarios compared to the state-of-the-art on public domain LivDet datasets.

REFERENCES

[1] Elham Tabassi, Tarang Chugh, Debayan Deb, and Anil K. Jain "Altered Fingerprints: Detection and Localization".2018

[2] Chunfeng Jiang, Yulan Zhao, Wei Xu "Research of Fingerprint Recognition".2009.

[3] Kai Cao and Anil K. Jain "Learning Fingerprint Reconstruction: From Minutiae toImage".2015.

[4] Sunpreet S. Arora, Kai Cao, Anil K. Jain and Nicholas G. Paulter, Jr. "Design and Fabrication of 3D Fingerprint Targets".2016.

[5] Tarang Chugh, Kai Cao, Jiayu Zhou, Elham Tabassi, and Anil K. Jain. "Latent Fingerprint Value Prediction: Crowd-Based Learning.". IEEE Transactions on Information Forensics and Security, Vol 13 No 1, January 2018.

[6] Tarang Chugh, Sunpreet S. Arora, Anil K. Jain, and Nicholas G. Paulter Jr. "BenchmarkingFingerprint Minutiae Extractors". 2017.

[7] Kai Cao and Anil K. Jain "Fingerprint Indexing and Matching: An IntegratedApproach".2017.

[8] Dinh-Luan Nguyen, Kai Cao and Anil K. Jain "Robust Minutiae Extractor: Integrating

DeepNetworks and Fingerprint Domain Knowledge".2018.

[9] Dinh-Luan Nguyen, Kai Cao and Anil K. Jain "Automatic Cropping Finger marks: LatentFingerprint Segmentation".2018.

[10] P. D. Lapsley, J. A. Lee, D. F. Pare, Jr., and N. Hoffman, "Anti-fraud biometric scannerthat accurately detects blood flow," U.S. Patent 5 737 439, Apr. 7, 1998.

[11] A. Antonelli, R. Cappelli, D. Maio, and D. A Maltoni, "Fake finger detection by skindistortion analysis," IEEE Trans. Inf. Forensics Security, Sep.

2006.

12] D. Baldisserra, A. Franco, D. Maio, and D. Maltoni, "Fake fingerprint detection by odor

analysis," in Advances in Biometrics. 2005.

[13] J. Galbally, F. Alonso-Fernandez, J. Fierrez, and J. Ortega-Garcia, "A high performancefingerprint liveness detection method based on quality related features," 2012.

[14] A. K. Jain, Y. Chen, and M. Demirkus, "Pores and ridges: High Resolution fingerprint matching using level 3 features," Jan. 2007.